

VOLUNTEER TOOLKIT TROOP LEADER USER GUIDE



Troop Leader/Co-Leader

The Volunteer Toolkit is your official source for delivering easy, fun troop meetings yearround! With this step-by-step guide, you can start your troop year strong and spend more time adventuring with your Girl Scouts!


August 2023

TABLE OF CONTENTS

- Who Has Access | 2
- Where to Find the Volunteer Toolkit | 3
- Basic Navigation | 3
- First-Year Troop Leader Experience | 6
- Set Up Your Year Plan | 6
- Set Up Your Calendar | 9
- Adding Meetings and Activities | 10
- View Past Year Plans | 12
- Milestones | 13
- Tools for Planning Your Meeting | 14
- Resources | 16
- Finance | **17**

WHO HAS ACCESS

NOTE: If you hold multiple roles, you'll have a Volunteer Toolkit account for each—all under one login! Look for the gray drop-down box in the upper-left corner of your screen to navigate between accounts.



TROOP LEADERS AND CO-LEADERS

Active volunteers registered for the current Girl Scout membership year in a troop leadership role. There should be at least two volunteers with access to the same troop account in the Volunteer Toolkit.

TROOP FINANCE VOLUNTEERS (see VTK Guide for Troop Finance Volunteers)

Active volunteers registered for the current Girl Scout membership year in a troop finance/administration role. This role will only have the ability to edit and submit the finance report found on the Finances tab. All other tabs will be read-only.

PARENTS/CAREGIVERS OF GIRL SCOUTS IN A TROOP

Each primary caregiver has access to view their troop's Volunteer Toolkit account. They have read-only permission for the meeting schedule and agendas, plus additional resources. (Caregiver accounts can only be accessed if the troop leader has set up a year plan.)

PARENTS/CAREGIVERS OF INDIVIDUALLY REGISTERED GIRLS, OR JULIETTES

Each primary caregiver of a currently registered Girl Scout who is not part of a troop will get troop-leaderlike access with their Girl Scout(s). Access is granted through the council based on confirmation of individually registered status.

WHERE TO FIND THE VOLUNTEER TOOLKIT



The Volunteer Toolkit can be used from any computer, tablet, or smartphone with internet access. For best results, use a Toolkit-friendly browser, such as Google Chrome, with a cleared cache, and visit <u>getyourgirlpower.org</u>.

In the upper-right corner of your screen, click the arrow & bracket icon to login to MyGS using the credentials provided when you registered. Once logged in, from the My Account page, select "Volunteer Toolkit" from the left menu.

BASIC NAVIGATION

The Volunteer Toolkit is divided into tabs that each have unique tools to help you plan your troop year and manage each meeting with ease. If you're on a computer, you'll see the green tabs across the top of your browser window. Mobile users will see a gray drop-down menu at the top with tabs beneath.

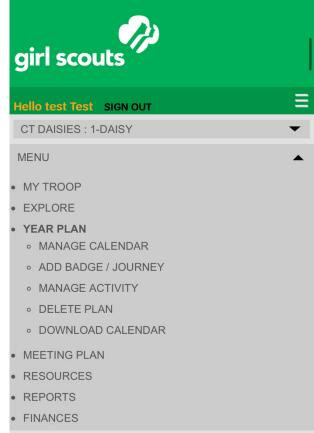


You'll notice three icons on almost every page of the Volunteer Toolkit:

Print allows you to print a copy of your current screen.

Download allows you to download calendar appointments (from the Year Plan tab), pages, and resources.

Seek additional **help** by clicking the green question mark icon or by clicking "Take a Guided Tour."



BASIC NAVIGATION (Continued)

My Troop

Here you will find a complete troop member roster along with family contact information and achievements. Click the green arrow next to each name to expand and see additional information, including a snapshot of achievements and attendance.

From this tab, you can also email caregivers, download, and print a roster with troop member achievement and attendance information, renew memberships, and customize the page with a troop photo.

T	ROOP 30078 INFO		
	Addison Test13User	VTKScenario3 Test	(555) 777-8622
	DOB: 1/4/2007 AGE: 15 GRADE: 10	3 Fake Street Fake , AK 99997	 Email Opt In Photo Opt In Text Opt In Phone Opt In
	GRADE. 10	Achievements: Attendance:	
			RENEW NOW UPDATE CONTACT INFO

Parents/Caregiver users and individually registered girl users will only see their own Girl Scout's information along with a dashboard of their achievements.

	FOR DEMO		
Becoming Me for	Shapes in Nature	Design with	
Girl Scout Seniors 08/02/2021	08/06/2021	Nature 08/06/2021	

Explore

You'll find exciting options for your troop this year under the Explore tab, including prebuilt tracks based on your troop's Girl Scout program level. You can also browse individual badges and meeting types to build a plan from scratch. Once you've made a choice, your year plan will be automatically populated. Selecting a year plan is required before other features become available, but you can come back to the Explore tab anytime to add more along the way.

From this tab, you can also preview prebuilt tracks of badge and Journey activities, preview individual badge or award requirements, and download or print an overview of each preselected track so you can easily review options with your Girl Scouts at your first meeting!

You'll find the exciting options for your troop this year under the Explore tab, including prebuilt tracks based on your troop's Girl Scout program level. You can also browse individual badges and meeting types to build a plan from scratch. Once you've made a choice, your year plan will be automatically populated. Selecting a year plan is required before other features become available, but you can come back to the Explore tab anytime to add more along the way.

From this tab, you can also preview prebuilt tracks of badge and Journey activities, preview individual badge or award requirements, and download or print an overview of each preselected track so you can easily review options with your Girl Scouts at your first meeting!

Parent/Caregiver users and finance users will not see the Explore tab.

Individually registered girl/Juliette users will have full access to this tab, similar to a troop leader.

Year Plan

From this tab, you can schedule meetings, add or swap out badges or awards, and fine-tune your Girl Scout year. For a walk-through of all the tools at your fingertips, click "Take a Guided Tour" on the Year Plan tab. If you ever want to start all over, use the Delete button to remove all meetings, attendance and achievements. *

From this tab, you can also set meeting dates and locations, add more custom and council activities, preview requirements, and view previous years and important milestones from your local area.

Parent/Caregiver users and finance users will see a read-only version of the year plan their troop leader has built in the Volunteer Toolkit.

*Deleting your Year Plan means it cannot be undone or recovered.

Meeting Plan

Here you'll find the tools to make each badge, award, meeting, and activity a success. We've provided meeting prep information, materials lists, and even suggested scripts for many activities.

From this tab, you can also quickly print meeting resources, customize meeting plans, email families, track attendance, and check off completed badges and awards.

Parent/Caregiver users and finance users will see a read-only version of the meeting plan their troop leader has added to their year.

Individually registered girl/Juliette users will have full access to this tab, similar to a troop leader.

Resources

Under this tab, you'll find answers to your pressing questions—like where to put pins or badges on a uniform, which special awards your Girl Scouts can earn, or how to lead well-loved Girl Scout traditions—along with national and local resources by topic.

From this tab you can also gain access to the Girl Scout shop from each program level, download reference documents for all the awards a Girl Scout can earn, and explore tips for troop leaders and other roles. All user types can see this tab and interact with it in the same way.

Finances

From this tab, you can easily share your troop's year-end finance report and other necessary information to wrap up the troop year. You can also add receipts or other attachments to your form and send them directly to your council. You'll be sent a confirmation email with a copy of the report as well.

Parent/Caregiver users will see a read-only version of the report once it is submitted.

Finance users will be able to edit and submit this tab for their troop.

Individually registered girl/Juliette users will not see this tab.

FIRST-YEAR TROOP LEADER EXPERIENCE

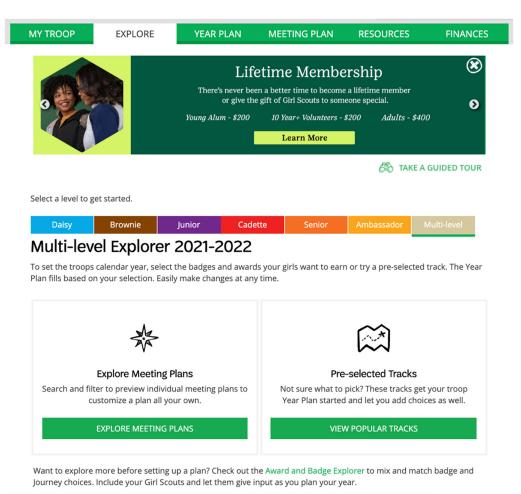
New leaders: need help getting started? We've got you. The First-Year Troop Experience supports new leaders with additional guidance to get you acquainted with the Volunteer Toolkit. After logging in and navigating into the Volunteer Toolkit, you'll be prompted to answer the question, "Is this your first year as a Girl Scout troop leader?" If you answer "yes," you will follow a guided path with recommended steps to simplify your onboarding process.

If you're not a first-year Girl Scout troop leader but would like to see the guided path, click "Take a Guided Tour" on any of the Volunteer Toolkit tabs to see the same guidance that a new leader would.

SET UP YOUR YEAR PLAN

The first time you log into the Volunteer Toolkit, you'll be taken to the Explore tab. From here, you can visit the My Troop, Resources, or Finances tabs, but to activate the Year Plan and Meeting Plan tabs you need to first make a selection under the Explore tab.

If you aren't seeing the correct grade level for your troop, please contact **Customer Care** at **888-623-1237** or <u>customercare@girlscouts-gsci.org</u>.



Before setting up your year plan, you can also check out the Award and Badge Explorer from the bottom of the tab to mix and match potential award options in a PDF, and to share or make decisions with your troop members. Once they've decided, you can always come back to build out the schedule for those badges and awards.

Explore Meeting Plans

Build a year plan that's completely customized to your troop's interests! You can mix and match meeting plans that work toward the badges, Journeys, and activities that excite your Girl Scouts. You can also search through all badges and Journeys, regardless of your troop's program level. Use the available filters, or search for specific meetings and simply select the ones you'd like to use in your year plan. Each year you can use the "New for [Insert Year]" filter to find all the new programming released in the Summer. Once you're finished, click "Add to Year Plan" at the bottom to move forward in the system.

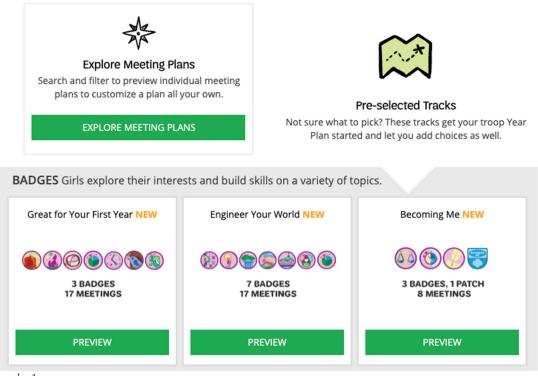
	Brownie					
	V	DESIGN WITH NATURE 1 Brownies calculate the age bees.	e of natural objects and learn about tessellations and	PREVIEW		
	V	DESIGN WITH NATURE 2 Brownies build a bird feed	ler, make bird food, and go bird-watching.	PREVIEW		
		BECOMING ME FOR GIRL S Brownies start the Becom their future selves.	SCOUT BROWNIES 1 ing Me program by finding their voice and envisioning	PREVIEW		
			SCOUT BROWNIES 2 ning Me program series by reflecting on the program it shape who they are and what they will become.	PREVIEW		
		TH NATURE 1	tural objects and learn about tessellat	ions and	PREVIEW	
						х
Badge Overview						
Meeting Overview	w					
Meeting Plan						
Materials List						
Meeting Planner						•
1 2 Select a	Arrival and Ope an activity	ening Ceremony	00:15 00:20			

Preselected Tracks

Not sure which badges and awards are right for your troop? You can also choose from a preset collection of meetings with the preselected tracks option instead. Click "View Popular Tracks" to preview each combination of awards and download them, if needed. Once you've decided, click "Select Track," and your year plan will be created. You'll automatically be taken to the Year Plan tab. You can bundle Preselected Tracks too by returning to the Explore tab and adding another one to your plan.

Junior Explorer 2021-2022

To set the troops calendar year, select the badges and awards your girls want to earn or try a pre-selected track. The Year Plan fills based on your selection. Easily make changes at any time.



Preselected Tracks 1

New for 2022-2023: You can come back to the Explore tab throughout the year to add more meetings, or even combine pre-selected tracks without resetting your whole plan! The delete button has been moved to the year plan, and you have even more access to Explore and build a plan as unique as your Troop!

SET UP YOUR CALENDAR

You're almost ready to unlock everything the Volunteer Toolkit has to offer—your last step is setting up calendar dates for your meetings. Once you're on the Year Plan tab, click "Manage Calendar," select a start date for your meeting cadence to begin, and choose the frequency of your meetings and a general start time. Dates and times can be changed meeting by meeting after this step; simply select any combination to get started.

ME	ETIN	G DA	ATE A	ND I	OCA		NS		х	MEETING D	ATE AND LOCAT	TIONS				х	
				DAR						Add, delete or	r edit locations to assign to	to your meetir	ngs.				
										Location N	lame		Location Address			ADD	
	Star	t Date					(04:00 PM • biweekly •		the Lib	orary		120 SW 5th St, De	es moines, l	A 50309		
4	0		Nove	mber	2020		0	and your families and adjust your meeting dates accordingly as you go.		08/19/2	2021	~	09/02/2021		09/16/2021		
[Su	Мо	Tu	We	Th	Fr	Sa	10/12/2020 Indigenous Peoples' Day		• 09/30/	/2021	~			12/09/2021		
[1 8 15	2 9 16	3 10 17	4 11 18	5 12 19	6 13 20		12/25/2020 v 01/01/2021 Christmas Day New Year's Day		• 01/06/2		*	02/03/2022		02/17/2022		
	22 29	23 30	24	25	26	27	28	02/15/2021 Presidents' Day		REMOVE	SELECT ALL					SAVE	
	✓ 06 Jun	/19/202 eteeth	21				•	07/04/2021 Independence Day		Virtual	l Troop Meet	ting	https://us02web.	.zoom.us/m	eeting/regist	er/tZ0ocuqvqTMiHt	fi
									- 1	08/19/2	2021		09/02/2021	*	09/16/2021		
								UPDATE CALENDAR		09/30/	/2021		10/28/2021	*	12/09/2021		
										01/06/2	2022		02/03/2022	*	02/17/2022		
										REMOVE	SELECT ALL					SAVE	

Location

Now that your dates are set, you can add a physical address or virtual meeting link to each. If you're meeting in different locations or a combination of in-person and virtual meetings, add each address or link, then connect them to the appropriate meeting(s) using the checkboxes. Click "Save" and the system will update your meetings automatically. You can change the location for a meeting in multiple ways—by clicking on a date in your year plan, changing a date quickly, or selecting "See More Calendar Options," and also on the Meeting Plan tab.

MY TROOP	EXPLORE	YEAR PLAN	MEETING PLAN	RESOURCES	FINANCES
E VIEW YEAR PL	AN REPLACE	THIS MEETING DELETE	MEETING		d
		MEETING SEPTEMBER			
		s of stories-both fiction Des moines, IA 50309	and non-fiction.	(
Add, delete or e	dit the location for tl	his meeting.		х	Scribe
the Library		120 SW 5th St, D	es moines, IA 5030	SAVE	
Badge Steps:	Girls find out how yo writing.	ou can encourage, ente	rtain, and excite people	e with their	

Location 1

ADDING MEETINGS AND ACTIVITIES

Add or Change Meetings to Your Year Plan

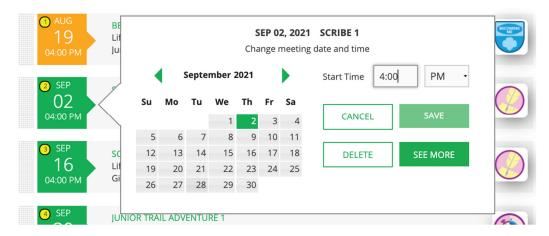
Girl Scouts are ready for whatever comes their way—and that includes changes in meetings or their year plan. Start by using the green "Add Badge/Journey" link at the top of the year plan or the "Search to Add Meetings" link at the bottom of the year plan. Use the search feature or filters to sort through available meeting types and choose which ones to add to your year plan. Meeting July 2022

titles with numbers at the end are part of a series, and you'll want to add all of these to meet the requirements for the award. Meetings already in your plan will be clearly marked. Once you've made your selections, click "Add to Year Plan."

ADD	A PETAL, BADGE OF	R JOURNEY			х
	Search to Add	d a Petal, Badge	or Journey Mee	eting	
				C	
	Q Search for a bac	lge or journey award by na	ame		
	Or Use Filters 💌				
	1. Select your Girl Scout Le	vel(s)			
	Daisy	Brownie	Junior	Cadette	
	Senior	Ambassador	✓ Multi-level		
	2. Select the type of meeting	ng plan you want			
	Journey	Journey: Cadettes - Ambassadors	Journey: Daisies - Juniors	Award Earning	
	Badges Petals	Closing/Bridging	Intro/Family Meeting		

Edit Meeting Dates and Times

Click the calendar date to the left of each meeting date to change the date or time of that specific meeting. You can also choose to cancel one or more meetings, or to combine meetings. To combine meetings, select the two meetings you'd like to combine, then select the new date on which you would like that meeting to occur. After you've made changes, click "Save" and your year plan will be updated. If you go back to "Manage Calendar," you'll see a green gear icon to the right of each meeting date. This takes you back to the original view of the Meeting Date and Location widget, where you can reset the entire cadence of your meetings, if needed.



Adding Other Types of Activities

Meetings and badges are only part of a go-getting Girl Scout's troop year! You can add things like field trips, service projects, or cookie booth sales to your year plan as well. The Volunteer Toolkit connects to your council website and gsEvents so you can browse and add local council events, too. Any activity you add will appear in blue and show up chronologically. At the top of the year plan, click "Add Activity."

Custom Activity

Add your activity name, date, time, location, and details to your year plan. Remember: caregivers will see this information too, so be sure that event details are clear, and any special instructions are included here.

Going to the Zoo	08/07/202	04:30 PM • 06:00 PM •
Blank Park Zoo	3208 SW 34th St	
20.00	Behind the scenes	tour.

Council Activity

Search or filter through council events and add them to your year plan. This feature does not register you or your group for the event; it only adds the event to your year plan.

Select Activity and Register for event Gimme S'more Mud Run Date: Sat Sep 25, 2021 08:00 AM - Sat Sep 25, 2021 08:00 AM Location: Camp Sacajawea, Boone 638 L Ave., Boone, IA 50036 Map It's time to toughen up, Marshmallows! The Gimme S'more Mud Run is back for 2021 - Join us on September 25, 2021 at Camp Sacajawea in Boone, Iowa. Registration is now open! You'll have a muddy good time as you trudge through the mud pits and through the woods. Our family runners (ages 8 and up, please!) take on three miles of terrain filled with obstacles. Our littlest muddy buddies (ages 4 and up) can get in on the fun, with our modified 1- mile course with pint-sized obstacles built just for them.	MAI	NAGE ACTIVITIES	>
Date: Sat Sep 25, 2021 08:00 AM - Sat Sep 25, 2021 08:00 AM Location: Camp Sacajawea, Boone 638 L Ave., Boone, IA 50036 Map It's time to toughen up, Marshmallows! The Gimme S'more Mud Run is back for 2021 - Join us on September 25, 2021 at Camp Sacajawea in Boone, Iowa. Registration is now open! You'll have a muddy good time as you trudge through the mud pits and through the woods. Our family runners (ages 8 and up, please!) take on three miles of terrain filled with obstacles. Our littlest muddy buddies (ages 4 and up) can get in on the fun, with our modified 1-		Select Activity and Register for event	
Location: Camp Sacajawea, Boone 638 L Ave., Boone, IA 50036 Map It's time to toughen up, Marshmallows! The Gimme S'more Mud Run is back for 2021 - Join us on September 25, 2021 at Camp Sacajawea in Boone, Iowa. Registration is now open! You'll have a muddy good time as you trudge through the mud pits and through the woods. Our family runners (ages 8 and up, please!) take on three miles of terrain filled with obstacles. Our littlest muddy buddies (ages 4 and up) can get in on the fun, with our modified 1-		Gimme S'more Mud Run	
in Boone, Iowa. Registration is now open! You'll have a muddy good time as you trudge through the mud pits and through the woods. Our family runners (ages 8 and up, please!) take on three miles of terrain filled with obstacles. Our littlest muddy buddies (ages 4 and up) can get in on the fun, with our modified 1-		Location: Camp Sacajawea, Boone 638 L Ave., Boone, IA 50036	
take on three miles of terrain filled with obstacles. Our littlest muddy buddies (ages 4 and up) can get in on the fun, with our modified 1-			
		take on three miles of terrain filled with obstacles. Our littlest muddy buddies (ages 4 and up) can get in on the fun, with our modified 1-	
If you are also a member of Girl Scouts (girl or adult), you'll save an additional \$15 off the prices below:		If you are also a member of Girl Scouts (girl or adult), you'll save an additional \$15 off the prices below:	
3 Mile Course - \$50 per person (\$35 for Girl Scout member)		3 Mile Course - \$50 per person (\$35 for Girl Scout member)	

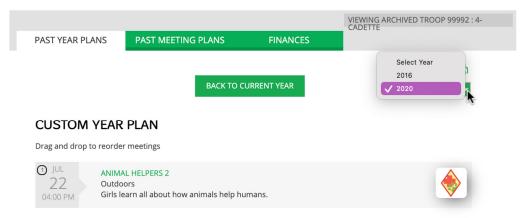
VIEW PAST YEAR PLANS

Each summer, the Volunteer Toolkit resets and archives your year plan. At that point, you'll no longer be able to make changes to any of your meetings. However, you'll still be able to view the plan through the green "Past Years" link at the top of your Year Plan tab. Note that achievement and attendance records do not archive; **please download a copy of this information** for your



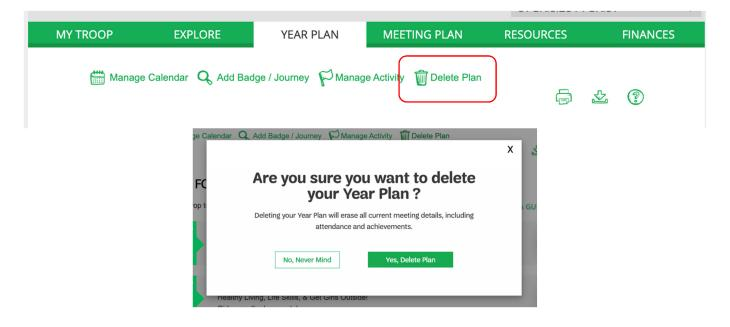
?

records. Caregivers can also download a copy of their own Girl Scout's achievements from the My Troop tab.



DELETING THE YEAR PLAN

If you ever need to wipe the slate clean and start fresh, you can use the Delete button at the top of the year plan to do just that! Be careful though, deleting your plan will remove all meetings including the attendance and achievements you've tracked on them. It cannot be undone and is not recoverable, so use it carefully!



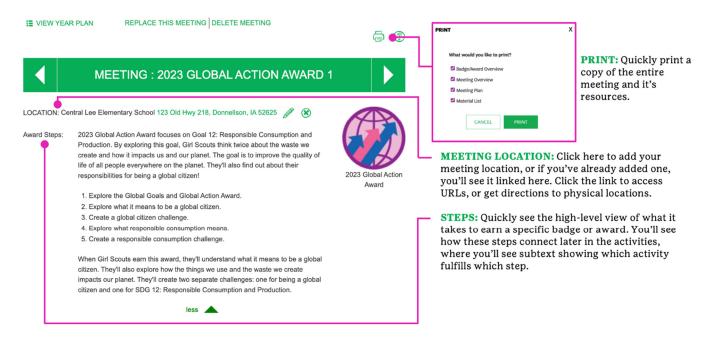
MILESTONES

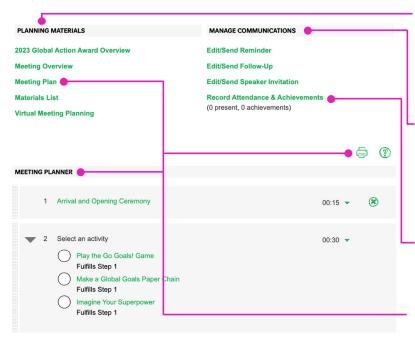
You might see orange bars across your Year Plan tab in chronological order with your other meetings and activities. These are important dates, events, or updates your local Girl Scout staff want you to know about. These may also include links to additional information that relates to the date and title of the milestone.

ост 28 04:00 РМ	STEM CAREER EXPLORATION 1 STEM,Badges for 2020-2021 Brownies make a personal collage and play a game to explore STEM careers.	
DEC 02 04:00 PM	AUTOMOTIVE DESIGN 2 STEM,Badges for 2020-2021 Brownies sketch and sculpt a vehicle and earn the Automotive Design badge.	

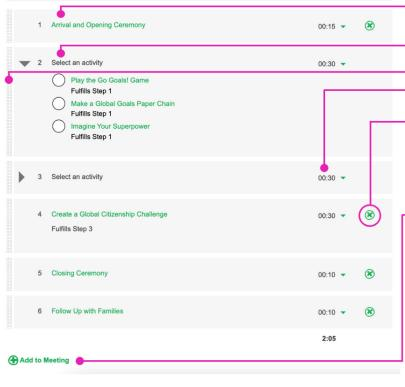
TOOLS FOR PLANNING YOUR MEETING

The Meeting Plan tab has a robust collection of tools and information to help you plan an engaging meeting every time. If at any time you want to replace or delete a meeting, just use the appropriate links at the top of the meeting plan.





MEETING PLANNER



PLANNING MATERIALS: A combination of overview and step-by-step resources show you from start to finish what your girls will learn while earning this badge or award (Overview), details specific to planning this meeting. (Meeting Overview), what you'll do and say (Meeting Plan), the meeting aids plus the materials you'll need (Material List) and virtual meeting resources. (Virtual Meeting Planning)

MANAGE COMMUNICATIONS: Send templated emails to caregivers to remind them of meetings and keep them up to date on what's happening. Use the Speaker Invitation to bring guests to your meeting and prepare them ahead of time with relevant information for the badge or award you're working on. You can attach meeting aids or other documents from your council website at the bottom of the email before sending.

ATTENDANCE AND ACHIEVEMENTS: Here you can use the checkboxes to mark who attended each meeting and if they earned a badge or award. You can see the full list of what each girl earned on the My Troop tab, with the option to download the report.

MEETING PLAN/NER: Here you'll find instructions and details for reach activity, material lists, estimated time to complete, and recommended sequencing. Download or print the entire plan with just one click of the printer icon.

MEETING PLANNER (Cont.): Find opening and closing activities to round out a meeting, along with activity choices for each step. There are a lot of ways to customize your meeting planner.

Drag and drop activities to reorder.

Use the drop-down on an activity to change the amount of time allotted for that activity. Delete an activity by clicking the "X" to the

right of the activity.

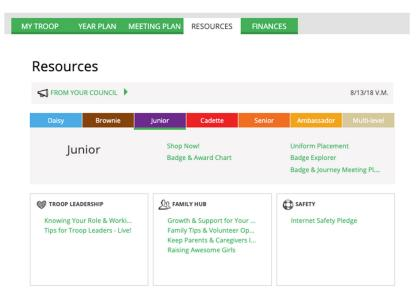
- Heads up: if you accidently delete a required activity for earning an award, you won't be able to add that activity back without first deleting the meeting.
- Click "Add to Meeting" to add your own activities.

MEETING AIDS (8)	•	MEETING AIDS: Once expanded using the green
Sort By FileType Global Goals Icon Grid and One-Sentence Global Goal Descriptions Mind Map Sample activity material Mindson Nutrition Activity material		drop-down arrow, you'll see documents, videos, and links are the leg up you need to complete the activities in each meeting! Some are geared toward the adult supporting the meeting, and some are for girls completing the activities. You can find more information on how to use these resources in the activity plan.
How An Urban Farm In Philadelphia Is Transforming Lives activity material UNICEF: World's Largest Lesson Live	Г	Click "Add Meeting Aids" to add your own meeting aids.
activity material		ADDITIONAL RESOURCES: Take your meeting to
#WhatDoYouCareAbout: Stories for a Sustainable Future activity material		the next level! These videos, documents, or suggested
Nations United: Rebuilding a Better World activity material		events go beyond the required steps for a badge or award, and they can help your troop take a deeper dive into the topics they're most excited about. You'll
Malala Introduces the World's Largest Lesson activity material		also find links to the Girl Scout shop to purchase
🕀 Add Meeting Aids 🕒		booklets and awards. These materials connect to the Manage Communications email templates, so you can
ADDITIONAL RESOURCES		share them with families.
Digital Games activity material		Click "Add Additional Resources" to save your own links here using a URL.
Add Additional Resources		miks here using a OKE.
MEETING NOTES	-	MEETING NOTES: Add a note at the end of a meeting plan with any important reminders or details that you
C Add A Note		only want troop leaders to see.

RESOURCES

Under this tab, you'll find answers to your pressing Girl Scout questions—like where to put pins or badges on a uniform, which special awards Girl Scouts can earn, or how to lead well-loved Girl Scout traditions—along with national and local resources by topic.

From this tab you can also gain access to the Girl Scout Shop from each program level, download reference documents for all the awards a Girl Scout can earn, and explore tips for troop leaders and other roles. All user types can see this tab and interact with it in the same way.



Finances

Troop leaders and Finance volunteers have access to submit a year-end report of their finances. Default fields collecting your income and expenses are paired with custom questions unique to each council that help you wrap up your year. Shown below, once you submit your finance form, a snapshot can be viewed by all primary caregivers in your troop when they login to the Volunteer Toolkit.

MY TROOP	YEAR PLAN	MEETING PLAN	RESOURCES	FINANCES	
MEMBERSHIP YEAR:	2020 - 2021 Fin	ance form Edit	-		
Annual Tro	op Fina	nce Report	2020 - 20	21	
Insert instructions h	ere for your vol	unteers. Even links!			Calculator
INCOME					
Your updates are aut If there is no value fo		d but not submitted t the field at 0.00	to the Council.		
					INCOME LAST UPDATE
Cookie Sales	\$	0.00			
Fall Product Progran	n \$	0.00			
Other Income	\$	0.00			
Troop Dues	\$	0.00	Council Detail		
Total Income	\$	0.00			
🕀 Add a note on Tro	op INCOME (op	tional)			
		Fiaure 1: 1	roop Leader	Edit View	
IY TROOP YI	EAR PLAN	MEETING PLAN	RESOURCES	FINANCES	
BERSHIP YEAR: 20	20 -2021 Finar	ice form	-		
ank you					
		's financial report a nario24, Service Ur		ocument(s) that were	e attached. It was sent on

Annual Troop Finance Report 2020 - 2021

Troop ct juniors

INCOME		
Cookie Sales	\$ 10.00	
Fall Product Program	\$ 20.00	
Other Income	\$ 5.00	
Troop Dues	\$ 1.00	
		the second second

Figure 2: Parent View Once Submitted